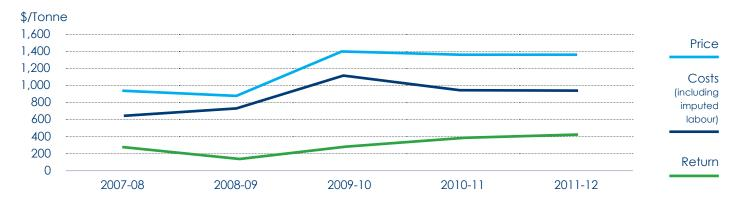
# VEGGIE STATS: LETTUCE

## Lettuce Production – Key facts and figures

- Lettuce growers' average returns have been increasing since 2008-09.
- Since 2007-08, average domestic lettuce prices and costs have both grown at a similar rate of around 45%.
- Lettuce production has varied over the recorded years, with no clear trend.
- Australia's fresh lettuce exports were greater than \$3 million in value in 2012-13.
- More than 40% of Australia's total fresh lettuce exports were sent to Singapore in 2012-13.

## Australian Lettuce Growers' Financial Performance (average per farm)



Source: ABARES vegetable farm survey 2011-12 and 2012-13, page 72 Returns: The difference between price and costs (including imputed labour).

## Current Financial Performance

Australian lettuce growers' returns on average totalled \$418 per tonne in 2011-12, up 6% on the previous year.

In 2011-12, the average price received per tonne of lettuce was \$1,369, whereas the average cost to produce a tonne of lettuce was \$951.

## Long Term Trends

Lettuce growers' returns, on average, have continually increased annually since 2008-09.

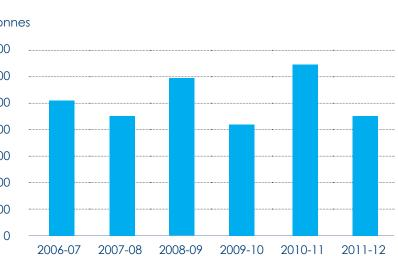




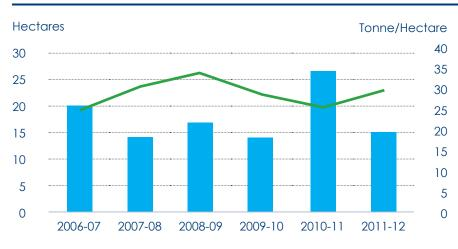


## Australian Lettuce Growers' Production (average per farm)

Australian Lettuce Production Australian lettuce production per farm averaged 452 tonnes in 2011-12, down 31% on the previous year.	Tonnes			
	700			
	600			
	500			
	400			
Average lettuce production has varied over the years, with no clear trend.	300			
	200			
	100			
Source: ABARES vegetable farm survey 2011-12 and 2012-13, page 72	0			



Area Planted v Yield (average per farm)



Source: ABARES vegetable farm survey 2011-12 and 2012-13, page 72

# Destination of Australian Lettuce **Exports and Export Prices Received**

#### **Exports**

The majority of Australia's lettuce exports were sent to Singapore in 2012-13.

Australia's lettuce exports received the highest export price per kg from Hong Kong and Singapore, whilst the lowest export price was Brunei Darussalam at \$1.97 per kg.



Source: UN Commtrade. Commodity 070519 and 070511

Please note that with any data related information errors may exist, recipients and individuals should use this information cautiously

#### Australian Lettuce Production

The average area planted in 2011-12 fell by 42% from the previous year.

In 2011-12, lettuce growers' average yields increased by 15% from the previous year.

Area Planted

Yield